

THE FIFTH WALL



CONTACT US:

E-mail: gyprocindia@saint-gobain.com Website: www.gyproc.in

Toll free (Mon-Sat, 10am-6pm): 1800 103 7897













INDEX

Design Ideas

• Majestic	8 to 21
• Epic	22 to 35
 Minimalistic 	36 to 49
• Kids	50 to 69
The Gyproc ceilings check list	70
Things to know about designer ceiling	72



HAPPY CUSTOMERS



It was a good decision to have chosen Gyproc for ceilings of my dream house. Hema Gorapalli, Bengaluru



Saint-Gobain Gyproc helped me renovate myhouse and giving a complete changeover... Doing up ceiling is as easy as painting. Sougata Pal, Kolkata



Beautiful experience with Gyproc. Great support and wonderful guidance Rajarajan Prabakaran, Chennai



Our experience with Gyproc is excellent.
I am suggesting to do you work of with Gyproc.
Ravindra Todankar, Mumbai



Experience with Gyproc was excellent. The work was done on time and very well. Puneet Sariny, Delhi NCR



It was a pleasant experience getting false ceiling work from Saint- Gobain Gyproc. I would definitely recommend Gyproc Ashwani Nigam, Pune



A fantastic finish to our Dream Home by the team from Gyproc...Great implementation an highly commendable. Thank you so much!

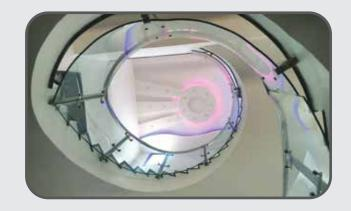
Praveen Kumar, Hyderabad



Job well done! Absolutely professional service. Nagin Mananiy, Bengaluru



Gyproc India has done wonderful ceiling. Will recommend Gyproc. Anurag Saxena, Mumbai



Gyproc gave my home a fantastic new look! R. D. Surendar, Chennai




Happy & satisfied with the service and quality of work done by Gyproc. Rupam Mahapatra, Delhi NCR



I would like to thank Gyproc as I had a very good experience and will suggest others too. Sumit Darshana, Pune


6

^{*}As posted on Gyproc India's Facebook page.






































































Plasterboard

Gypboard® Plain

(for application in Dry areas)

Thickness (mm):12.5

Width x Length (mm): 1219 x 1829




Or

Gyproc[®] Moisture Resistant (MR) Board

(For wet area application)

Thickness (mm): 12.5

Width x Length (mm) : 1219 x 1829



Jointing & Finishing



Gyproc® Easi-Fill® 90





THE GYPROC CEILINGS CHECK LIST

Metal Components & Accessories


Identity of Genuine Gyproc® Material - Gypsteel ULTRA TM











Gyproc® Soffit Cleat









Gyproc® Drywall Screws





Installation Procedure







THINGS TO KNOW ABOUT DESIGNER CEILINGS

1. How can a designer ceiling benefit your home?

Gyproc designer ceilings are a smart décor choice as they come with a host of benefits Change false ceiling to designer ceiling



Beautiful HomesMakes your home look beautiful by giving it an



Makes your home cooler via thermal

insulation properties



Better Lit Homes
Helps you get better
lit homes with the space
and lighting options



Energy Efficient Home
Helps you cut electricity bills
by reducing the energy
consumption of air conditioning



Mess - Free Home

Helps you declutter your
home by concealing
electrical wires

2. What does Gyproc offer?

Gyproc is a part of the Saint-Gobain group, a 350-year-old company which is the world leader in providing solutions for designer ceilings and drywalls.

Gyproc has a countrywide sales and distribution network and offers the following:

- A complete product range, including Gypsteel ULTRA® metal framing, Gyproc plasterboards, jointing products and accessories
- Design ideas to do up your home (check our website: www.gyproc.in).
- Helps in locating a trained dealer or contractor who will supply and install your designer ceilings. Please note that Saint-Gobain Gyproc does not execute or install the designer ceilings and is not responsible for the quality of installation.
- Assurance of a global brand with high-quality products and solutions.

3. How long does it take to install a designer ceiling?

A designer ceiling using gypsum plasterboard is very easy to do and can be done in 7 days approximately depending on area, complexity of design and site condition. So a designer ceiling can be done in as much time as it takes to get your home painted.

4. Do designer ceilings require any special maintenance?

Maintaining the beauty of a designer ceiling is an easy and a hassle free process and is similar to the maintenance of any plastered surface.

You don't require any special maintenance and any dust that gets accumulated can be cleaned away the same way you would clean your existing home interiors.

5. What is the importance of metal framing in a designer ceiling?

The metal framing is the spine of a designer ceiling and is what holds it together. The strength and life of the designer ceiling depends entirely on the quality of the metal components used to make this metal framing. Even though this part is never visible, it is the key element of the structure. Any compromise on the metal components can affect the life, aesthetics and the integrity of the ceiling. Always use a Gyproc manufactured and branded Gypsteel ULTRA® metal framing with original Gyproc accessories.

6. How do you paint or finish a designer ceiling?

Designer ceilings using gypsum plasterboard can be finished using any type of paint, wallpaper or laminate. The major advantage of a gypsum plasterboard designer ceiling over a conventional plastered finish is that since it is a machine-finished surface, you can get a seamless, smooth and undulation-free finish. This means you can even colour your ceilings using the high-end white colour paints you would normally use for your walls.









